Dealer Onboarding Guide





Welcome to Wellco's Dealership

Table of Guide

Brief Introduction of Wellco

From Application to Ordering

Step 1 Application

Step 2 Agreement

Step 3 Product List

Step 4 Order Form

Step 5 Confirmation

Step 6 Downpay & Production

Step 7 Freight & Delivery

Step 8 Final Payment



Wellco Cross-Industry Supply



Fiberglass supplies


Patio structures
Platform/deck
FRB panel/sheet
Grating
Column



Plants Protection

All-purposed materials

Protect frost
Block insect/birds
Erosion protection
Weed control
Sunscreen shade



Economical goods

Beddings
Curtains
Furniture
Bicycles
Garden wares





Submiting Application

- You fill out form at www. wellcoindustries.com
- We email you of the form if needed



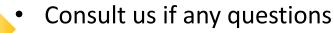
Dealership by region available





Signing Agreement

- We review and approve your application
- You recieve Agreement for signing



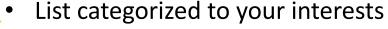
Sign and return by email





Checking Product List

- We send product list for your reference
- You recevie updated list in late each month



Ongoing updates shared by 25th





Placing Order

- We receive order by 10th of each month
- You ensure order terms & product details

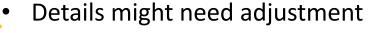
- Combine and order once a month
- Identify SKU/volume/Delivery wish





Confirming Order

- We check your order with feedback
- You sign back agreed order



• Both need to agree then finalize





Paying Initial for Production

- We requrie 50% down payment
- You anticipate order be produced after



Cancelation fee may apply after





Shipping Out

- We collect 2nd pay + Freight before delivery
- You recevie delivery estimate

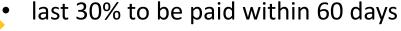
- 20% of goods costs + Freight paid
- Delivery tracking number provided





Concluding Payment

- We provide credit term for last payment
- You conduct last 30% balance payment



Late charge applied for overdue

